## INTERCONNECTIONS

## Interconnections – Fast Fashion

#### Nicholas De Bressac, Stella Maris College

#### **Syllabus Links**

#### **Production and Consumption**

Investigate the effects of the production and consumption of goods on people, places and environments throughout the world.



Image Source: https://www.mydomaine.com/ marie-kondo-method

### Collecting primary data on clothes in your wardrobe and drawers

Tally up HOW MANY of the following clothing items you own:

T-shirts	Shorts/Skirts	Pants/Trousers	Hats	Dresses	Jeans	Jumpers/Jackets

Select FIVE random t-shirts AND FIVE shorts/skirts. For each t-shirt and shorts/skirts answer the following questions:

How many are made from cotton?	Which countries were they made in?	How many were bought in the last 12 months?	How many were bought in the last 3 months?

How often would you buy a new item of clothing? (Circle or highlight):

Weekly	Fortnightly	Monthly	THREE months	SIX Months
In an average month	(or if you averaged it	out), how much wo	uld you spend on items of clo	othing?
Less than \$20	\$20-\$50	\$50 - \$100	\$100 - \$150	\$150 +
Which brands OR from	m which stores do vo	u find vourself select	tina/choosina items of clothi	na?

### **INTERCONNECTIONS: FAST FASHION**

#### Collecting primary data on clothes in your wardrobe and drawers



Image Source: https://source.wustl.edu/2019/01/how-fast-fashion-hurts-environment-workers-society/

### How would you rank the following from 1-8 in terms of importance when choosing clothing items (1 = most important AND 8 = least important)?

Cost	Quality	Brand Name	Design/ Look	Material	Country of Origin	Environmental Impact	Social Impact

How long (months, years) would you generally keep an item of clothing such as a t-shirt, shorts or pants?

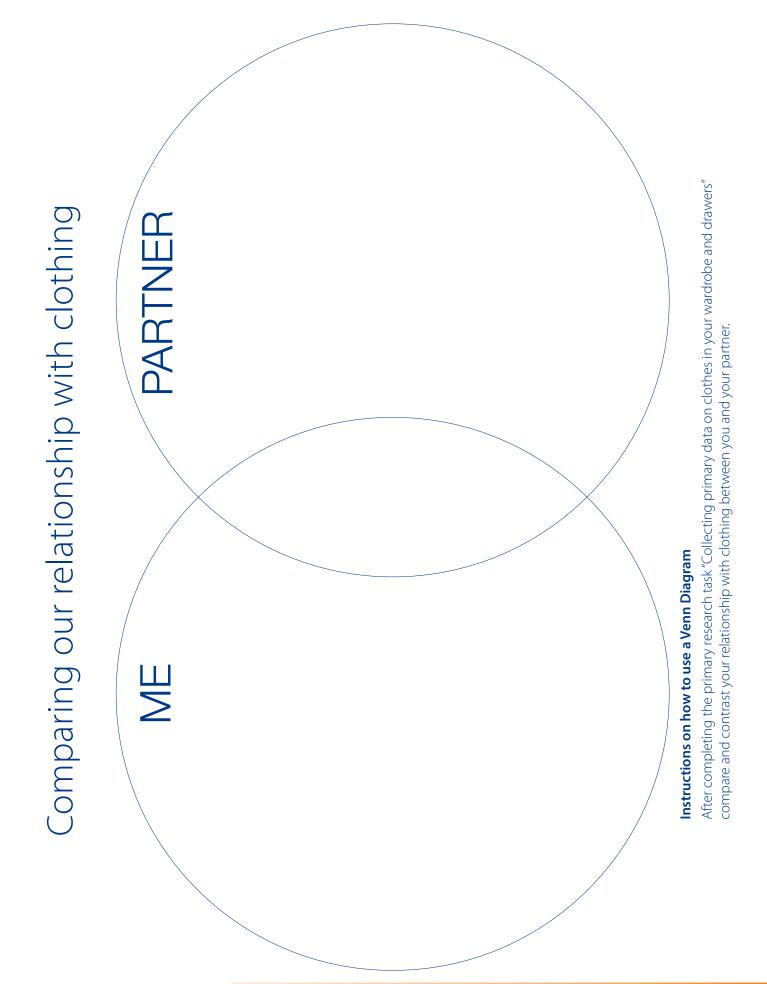
Do you wear items until they are unwearable/worn out? (Circle/highlight) YES NO

What do you do when you no longer wear your clothes or you grow out of them? (Answer YES or NO)

Throw them out	Donate them to a charity/clothing bin	Reuse them as rags/ cloths or for other uses	Hand them down to a friend/family member	Other (Please explain)

What did you learn about yourself through this process?

### **INTERCONNECTIONS: FAST FASHION**

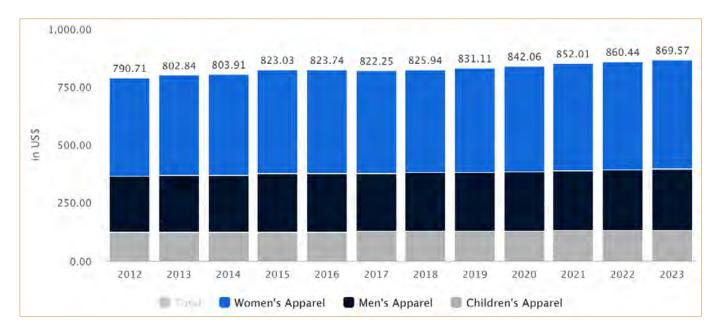


### **INTERCONNECTIONS: FAST FASHION**

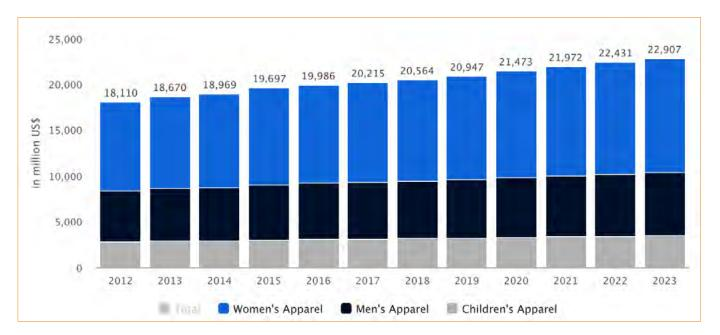
## Consumption of Clothing in Australia – What does the data tell us?

All data sourced from: https://www.statista.com/outlook/90050000/107/apparel/australia#market-marketDriver

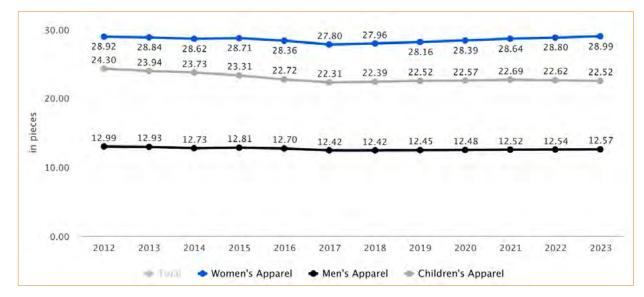
### Total Sales in the Apparel (Clothing) Market in Australia (Millions of \$)



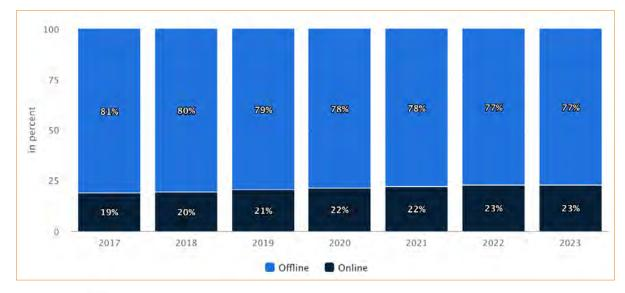
#### What does the average Australian spend on clothes each year?



#### How many clothing items does the average Australian buy each year?



# What percentage of clothing sales is online and offline (in-store) in Australia?



17. 📰 Australia	US\$21,473m
5. 🔡 United Kingdom	US\$79,543m
4. • Japan	US\$82,314m
3. 盂 India	US\$150,533m
2. 🛄 China	US\$341,538m
1. 🧧 United States	US\$364,868m
Top 5	

How do we compare to other countries in terms of total spending on clothes?